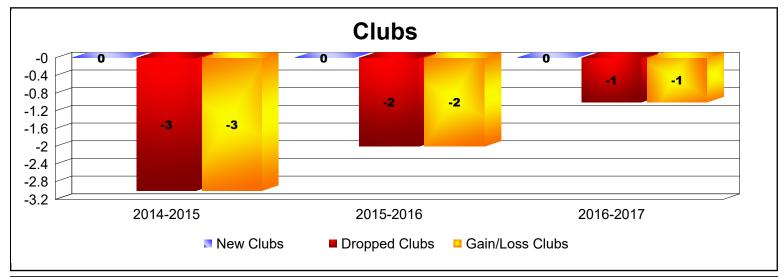
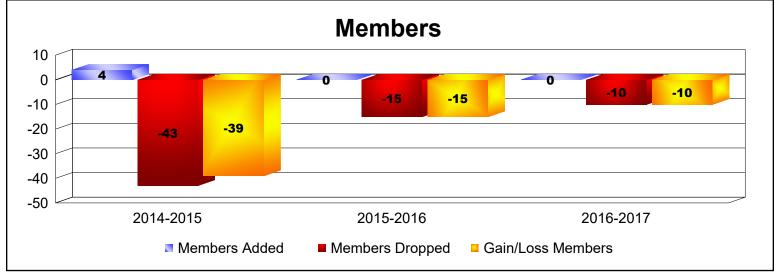
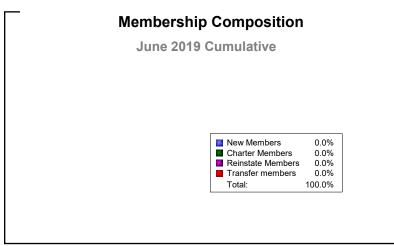
District 201N1 As of June 2019 Cumulative

Year	New Clubs	Dropped Clubs	Gain/ Loss Clubs	New Members	Charter Members	Reinstate Members	Transfer Members	Total Member Added	Total Members Dropped	Gain/ Loss Members
2014-2015	0	-3	-3	4	0	0	0	4	-43	-39
2015-2016	0	-2	-2	0	0	0	0	0	-15	-15
2016-2017	0	-1	-1	0	0	0	0	0	-10	-10
Average	0	-2	-2	1	0	0	0	1	-23	-21





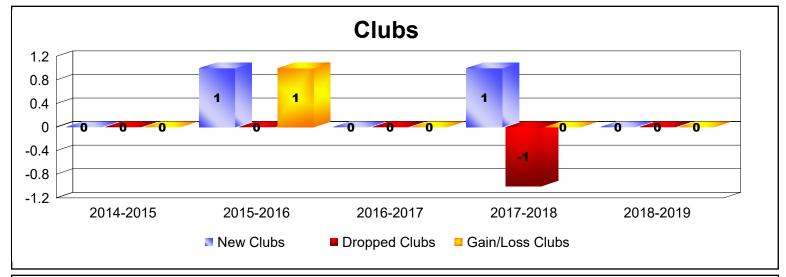


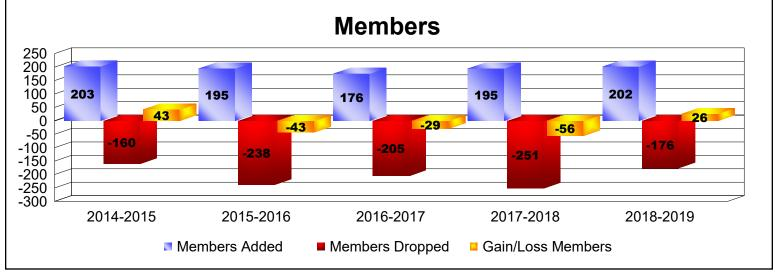


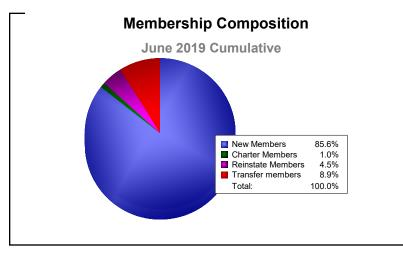
MBR0065 Page 1 of 2 10/23/2019 1:29:17PM

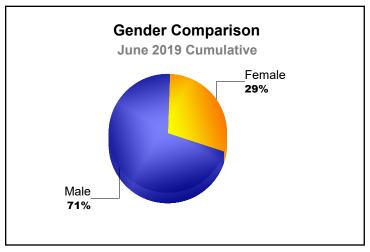
District 201N1 As of June 2019 Cumulative

Year	New Clubs	Dropped Clubs	Gain/ Loss Clubs	New Members	Charter Members	Reinstate Members	Transfer Members	Total Member Added	Total Members Dropped	Gain/ Loss Members
2014-2015	0	0	0	177	2	8	16	203	-160	43
2015-2016	1	0	1	135	30	5	25	195	-238	-43
2016-2017	0	0	0	142	2	7	25	176	-205	-29
2017-2018	1	-1	0	145	25	6	19	195	-251	-56
2018-2019	0	0	0	173	2	9	18	202	-176	26
Average	0	0	0	154	12	7	21	194	-206	-12









MBR0065 Page 2 of 2 10/23/2019 1:29:17PM